
TERRA SW Max GROUND SOURCE HEAT PUMP





intelligent heat pumps from Austria

www.idm-energie.com

TERRA SW Max 35 - 280 kW - COMPACT SOLUTION FOR HIGH PERFORMANCE REQUIREMENTS

For maximum performance and minimum space requirements iDM has designed the large heat pump series **TERRA SW Max for geothermal and groundwater**. Equipped with the Navigator 2.0 control system, a total of 27 models in various performance classes and versions from 35 to 280 kW are available - by cascading several devices, even power requirements **up to 1.500 kW** can be met.

iDM TERRA SW Max fills the growing demand for space-saving solutions that can also be observed in the commercial real estate sector, for example for **residential complexes, commerce and industry, leisure and tourism** or in **refurbishment**.

- High COP of 6.07 Groundwater at W 10° C / W 35° C for low energy consumption
- Compact design with very small required installation space (app. 1 m² for 140 kW)
- Controlled HGL technology for maximum hot water convenience and a long service life
- Two separate refrigeration circuits and two compressors for a high level of operational safety and demand-based output adaptation
- Clever construction ensures quiet operation
- Intelligent Navigator 2.0 control heating circuit control, cascade control, communication with building control and energy management system
- Simple connection of several systems in a cascade with a total heating capacity up to 1.500 kW
- Hydraulic connection accessories and storage tank for large heat pumps
- Voice control of the most important functions

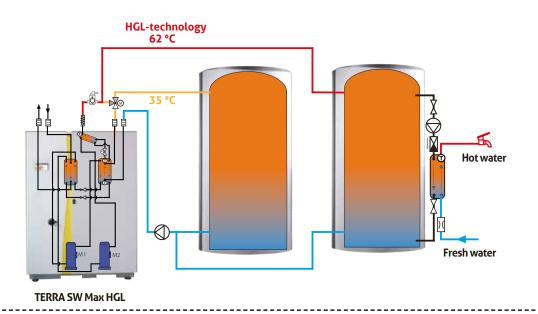






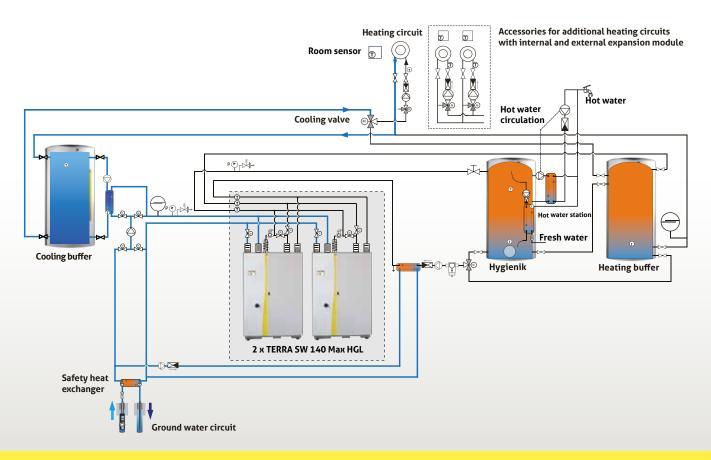
HOT WATER WITH iDM'S CONTROLLED HOT GAS LOADING TECHNOLOGY (HGL)

The **iDM TERRA SW Max heat pump** with controlled **HGL technology** not only offers **twice the comfort**, but also helps to **save** on the use of additional energy sources and their associated **costs**. This innovative technology makes your energy go a long way. It divides the energy accordingly: 85 % of the energy goes into the heating circuit at 35 °C. The remaining part reaches around 62 °C - for hot water supply via the Hygienik buffer storage tank.



HEATING & COOLING - SIMULTANEOUSLY!

In addition to the energy-saving passive cooling function you can also use **iDM's system cooling** feature (see illustration). The cooling circuit is integrated on the heat source side of the heat pump and constantly cools down the circuit. The waste heat on the heating side can be used for hot water and other heating purposes or be discharged through a heat exchanger into the ground.



TECHNICAL DATA Type Terra SW Max with refrigerant R410A²⁾

			TERRA SW 55-280 Max (HGL)							
		Unit	55	85	110	140	170	220	280	
Energy efficiency class package label brine circuit (heat pump + temperature control) ¹⁾			A+++/A++	3)	3)	3)	3)	3)	3)	
Max. flow temperature		°C	62							
B0°C/W35°C	Heating Capacity	kW	57,87	84,82	113,42	137,79	169,63	226,84	275,59	
	Power consumption	kW	12,50	18,32	24,55	29,89	36,64	49,10	59,78	
	СОР	-	4,63	4,63	4,62	4,61	4,63	4,62	4,61	
Energy efficiency class package label ground water (heat pump + temperature control) ¹⁾			А+++/А+++	3)	3)	3)	3)	3)	3)	
W10°C/W35°C	Heating Capacity	kW	76,86	112,76	149,14	181,06	225,51	298,27	362,13	
	Power consumption	kW	12,66	19,08	26,03	31,27	38,16	52,05	62,54	
	СОР	-	6,07	5,91	5,73	5,79	5,91	5,73	5,79	
Cooling			iDM cooling (process reversal)							
B30°C/W18°C	Cooling Capacity	kW	79,21	122,74	157,02	177,39				
	Power consumption	kW	13,50	20,10	28,29	32,82				
	EER	-	5,87	6,11	5,55	5,40				
Cooling			iDM system cooling (passive and active cooling)							
B7°C/W35°C	Cooling Capacity	kW	56,90	81,2	108,4	131,2	162,4	216,8	262,5	
Dimensions (H/W/D)		mm	2019/1066/776		2019/1317/774		2019/2154/776 2019/2654/776		654/776	
Operational safety/power adjustment			two hermetically separate cooling circuits four hermetically separate cooling circuits							
Integrated heat pump management		w	NAVIGATOR 2.0							

Type TERRA SW Max H with refrigerant R134A²⁾

			TERRA SW 35-180 Max H						
		Unit	35	50	70	90	140	180	
Energy efficiency class package label brine circuit (heat pump + temperature control) ¹⁾			A+++/A++	A+++/A++	A+++/A++	3)	3)	3)	
Max. flow temperature		°C		70					
B0°C/W35°C	Heating Capacity	kW	34,98	52,54	70,99	87,36	141,98	174,72	
	Power consumption	kW	8,17	11,99	16,36	20,46	32,71	40,92	
	СОР	-	4,28	4,38	4,34	4,27	4,34	4,27	
Energy efficiency class package label ground water (heat pump + temperature control) ¹⁾			A+++/A+++	A+++/A+++	3)	3)	3)	3)	
W10°C/W35°C	Heting Capacity	kW	49,32	71,85	97,10	119,50	194,20	239,00	
	Power consumption	kW	8,24	12,37	16,86	21,11	33,72	42,22	
	СОР	-	5,99	5,81	5,76	5,66	5,76	5,66	
Cooling				iDM system cooling (passive and active cooling)					
B7°C/W35°C	Cooling Capacity	kW	34,0	52,7	69,0	89,2	138,0	178,3	
Dimensions (H/W/D)		mm	2019/1066/776	2	2019/1317/774 2019/2654.				
Operational safety/power adjustment			two hermetically separate cooling circuits four hermetically cooling circ						
Integrated heat nump management			ΝΑΥΙΘΑΤΟΡ 2.0						

Integrated heat pump management

 $^{1)}$ Energy efficiency class according to EU regulation No. 811/2013 heating, at a flow temperature: 35 °C / 55 °C. $^{2)}$ The heat pump contains the F-Gas R410A and is subject to the provisions of F-Gas regulation EU/517/2014.

No energy efficiency class is stated, as heat pumps with rated power output 70 kW (high temperature application and average climate) are not within the scope of the EU-Regulation No. 811/2013 for energy labeling of space heaters and combination heaters. No energy label will be provided for these heat pumps.



© iDM ENERGIESYSTEME GMBH

Seblas 16-18 | A-9971 Matrei in Osttirol www.idm-energie.com | team@idm-energie.at NAVIGATOR 2.0